

# **Improving Healthcare and Resource Stewardship in the Emergency Department** through Physician Education, Audit and Feedback

Gandhi, R.<sup>1</sup>, Lessard, R.<sup>2</sup>, Landry, S.<sup>3</sup>, Abdulnour, J.<sup>3</sup>

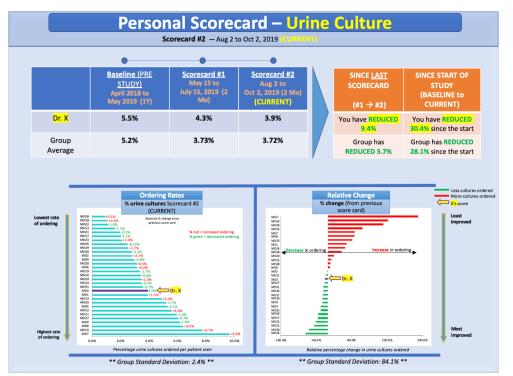
<sup>1</sup>University of Ottawa, Department of Emergency Medicine,<sup>2</sup>Faculty of Medicine, University of Ottawa, Montfort Hospital, <sup>3</sup>Montfort Hospital

#### Introduction

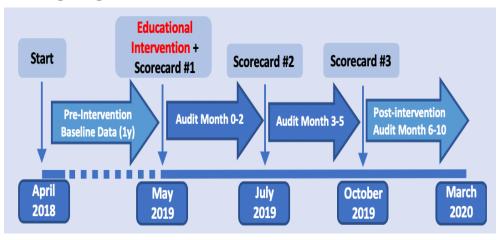
- The responsible and sustainable use of medical resources has become a  $\succ$ priority for hospitals across Canada<sup>1.2</sup>.
- Choosing Wisely Canada provides physicians with awareness campaigns to reduce unnecessary testing by highlighting latest guidelines, evidence and expert consensus. To date however, efforts to change ordering behaviour in clinical practice has seen limited success<sup>3-5</sup>.
- This study evaluates the effectiveness of changing physician ordering  $\geq$ behaviour of two common tests in a Canadian Emergency Department (ED) by using education, audit and feedback, and personalized performance scorecards.

## **Methods**

Single center, prospective controlled trial of thirty-one ED physician ordering rates for two common ED tests at the Montfort Hospital in Ottawa, Ontario.



This study included an online educational intervention with videos  $\geq$ highlighting evidence and indications for appropriate ordering, and subsequent personalized scorecards with chart audit and feedback.



 $\geq$ The time period for the scorecards and chart audit was April 1, 2018 to April 30, 2019. The educational intervention took place on May 2, 2019.

#### Table 1. Participants' characteristics at baseline (N = 31).

Age (years)	41.6 ± 6.84			
Gender				
Female	11 (35.5%)			
Male	20 (64.5%)			
Years Practicing	$11.0 \pm 6.69$			
Designation				
CCFP-EM	26 (83.9%)			
FRCPC	5 (16.1%)			

Data presented as mean  $\pm$  SD or number (%).

- On average, there was a 35.7% reduction in Urine Culture  $\succ$ ordering and a 79.6% reduction in Rib X-ray ordering between the baseline intervention and the 5-month post-scorecard period (p<0.01).
- Additionally, the group dispersion during the 5-10-month post- $\geq$ scorecard period was relatively smaller compared to the wide dispersion present at baseline.

Table 2. Percentage of Urine Cultures and Rib X-rays ordered per patients at the Emergency Department at various points in time (N = 31).

	Scorecard #1 Baseline	Scorecard #2 0-2 Mo	Scorecard #3 3-5 Mo	Post-Scorecard 6-10 Mo	P- value
Urine Culture	5.40 ± 2.32	3.97 ± 2.53ª	3.84 ± 2.04ª	3.53 ± 1.85ª	< 0.01
Rib X-ray	0.83 ± 0.51	0.10 ± 0.23ª	0.11 ± 0.22ª	0.17 ± 0.27ª	< 0.01

Values are presented as mean ± standard deviation. <sup>a</sup> Significantly different from baseline.

## Conclusion

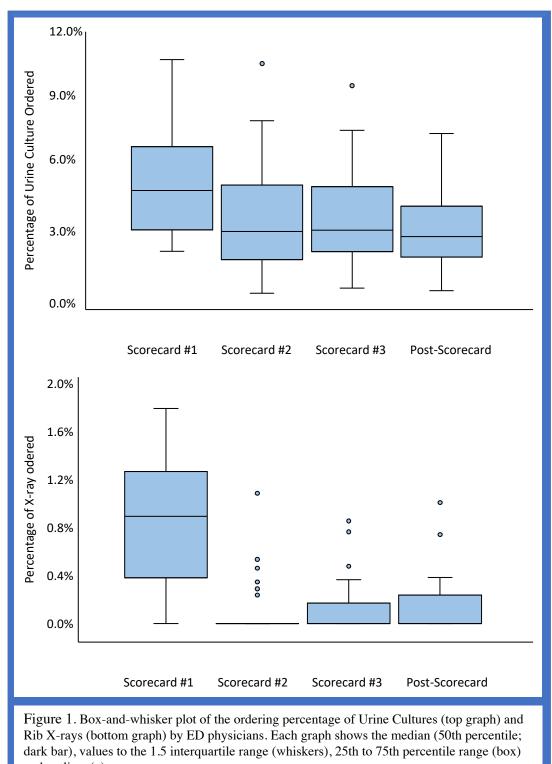
> The methods employed in our study combining education, audit and feedback, and personalised scorecards proved to be an effective tool in sustainably reducing unnecessary testing in the ED.

### References

- Dodge DA, Richard D. Chronic Healthcare Spending Disease: A Macro Diagnosis and Prognosis. C.D. Howe 1. Institute 2011
- Barua B, Palaxios M, Emes J. The Sustainability of Health Care Spending in Canada. Fraser Institute; 2016. 2. Atkinson P, Lang E, Mackenzie M, Hiranandani R, Lys R, Laupacis M, et al. CJEM Debate Series: 3. #ChoosingWisely - The Choosing Wisely campaign will not impact physician behaviour and choices -CORRIGENDUM. Cjem. 2019;21(5):E10.
- Rosenberg A, Agiro A, Gottlieb M, Barron J, Brady P, Liu Y, et al. Early Trends Among Seven Recommendations 4. From the Choosing Wisely Campaign. JAMA Intern Med. 2015;175(12):1913-20.
- Grimshaw JM, Patey AM, Kirkham KR, Hall A, Dowling SK, Rodondi N, et al. De-implementing wisely: 5. developing the evidence base to reduce low-value care. BMJ Qual Saf. 2020;29(5):409-17.



**Results** 



#### and outliers (o).

